



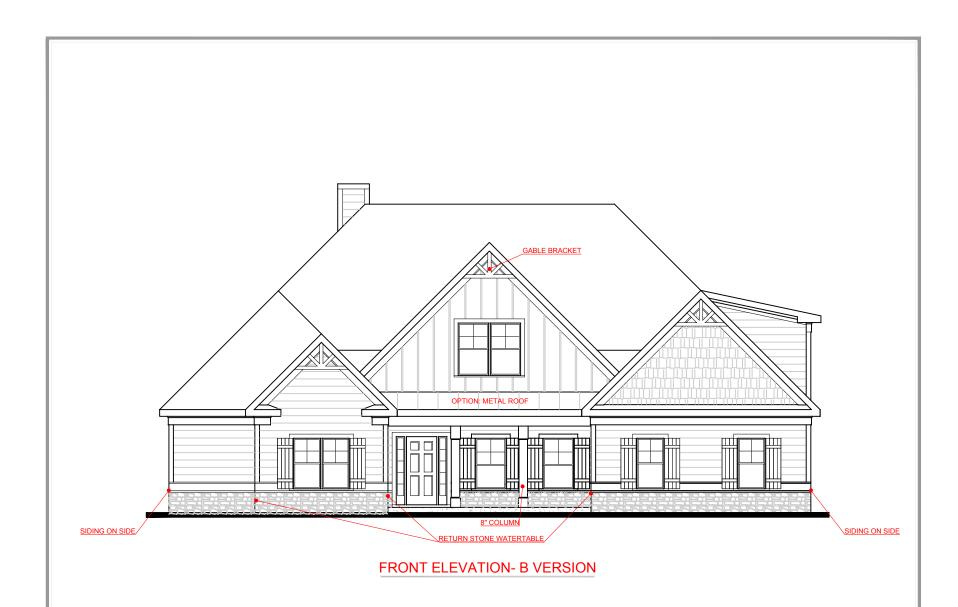


SQUARE FOOTAGE:

FIRST FLOOR: SECOND FLOOR:

1,099 TOTAL: 3,507

2,408







SQUARE FOOTAGE:

 FIRST FLOOR:
 2,408

 SECOND FLOOR:
 1,099

 TOTAL:
 3,507



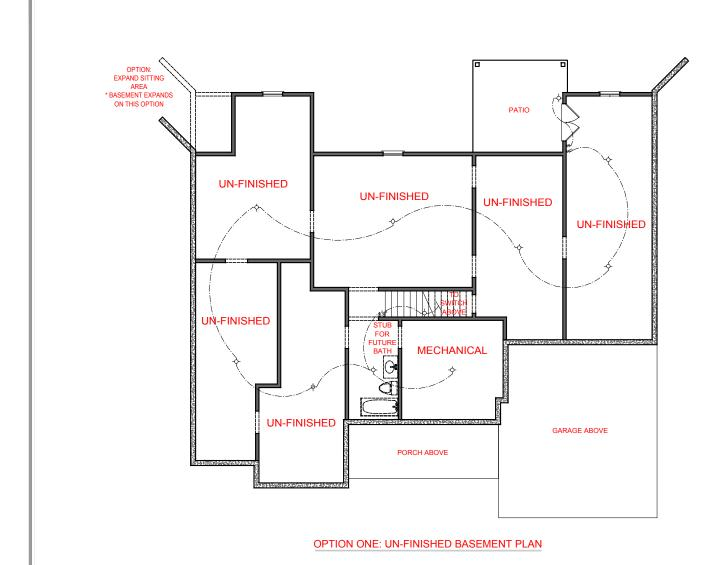
FRONT ELEVATION- F VERSION





SQUARE FOOTAGE:

FIRST FLOOR: 2,408 SECOND FLOOR: 1,099 TOTAL: 3,507



ELECTRICAL LEGEND

- CEILING LIGHT FIXTURE
- ₩ WALL LIGHT FIXTURE
- ⊙′ 7" LED DISK
- O¹⁰ 10" LED DISK



- FLOOD LIGHT FIXTURE
- DUPLEX FLOOR OUTLET
- TELEPHONE
- NETWORK/CABLE
- SWITCH
- 3-WAY SWITCH
- 4-WAY SWITCH
- MOTION SENSOR SWITCH
- EXHAUST FAN
- EXHAUST FAN/LIGHT



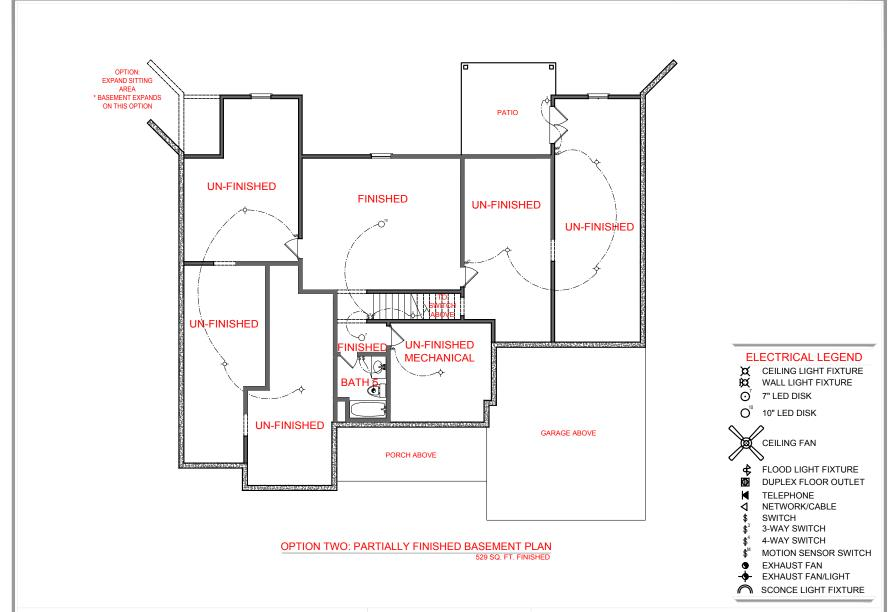




SQUARE FOOTAGE:

FIRST FLOOR:

2,408 SECOND FLOOR: 1,099 TOTAL: 3,507



GORDON SIDE ENTRY VERSION

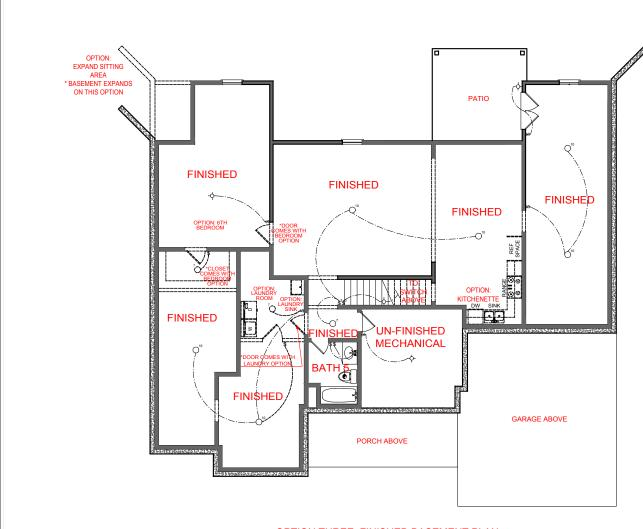


SQUARE FOOTAGE:

 FIRST FLOOR:
 2,408

 SECOND FLOOR:
 1,099

 TOTAL:
 3,507



OPTION THREE: FINISHED BASEMENT PLAN 2,076 SQ. FT. FINISHED

ELECTRICAL LEGEND

- CEILING LIGHT FIXTURE
- WALL LIGHT FIXTURE
- ⊙′ 7" LED DISK
- O¹⁰ 10" LED DISK



- ♣ FLOOD LIGHT FIXTURE
- DUPLEX FLOOR OUTLET
- TELEPHONE
- NETWORK/CABLE
- SWITCH
- 3-WAY SWITCH
- 4-WAY SWITCH
- MOTION SENSOR SWITCH
- EXHAUST FAN
- EXHAUST FAN/LIGHT

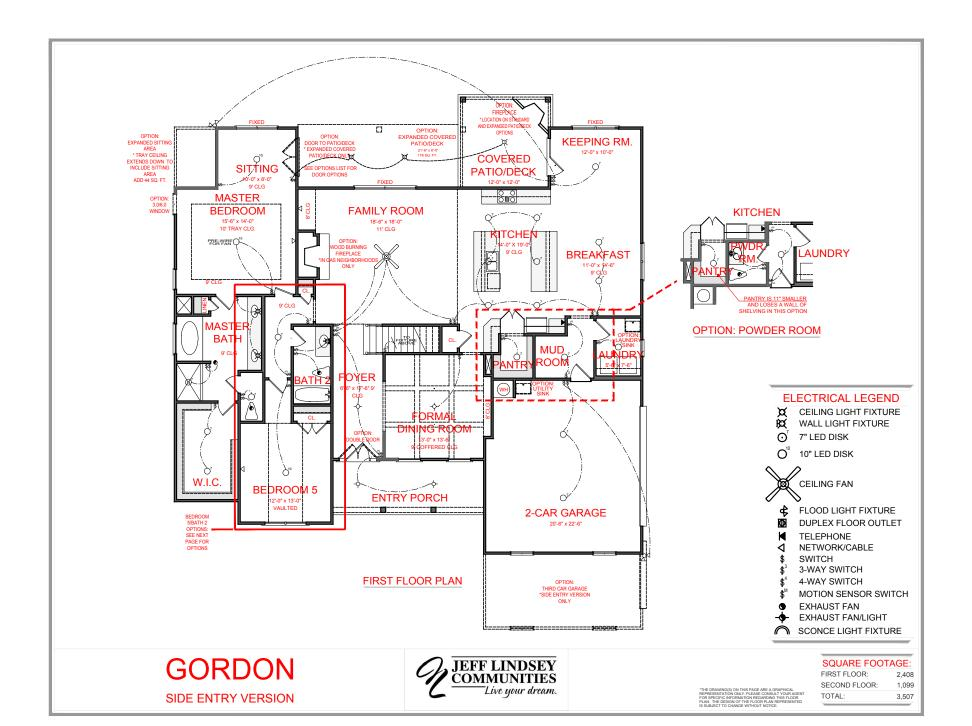


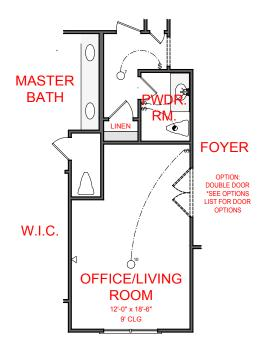


SQUARE FOOTAGE:

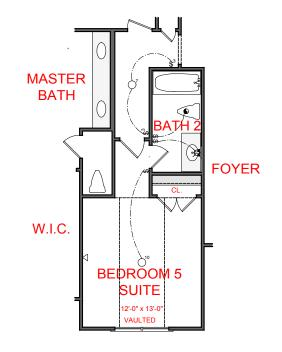
FIRST FLOOR:

2,408 SECOND FLOOR: 1,099 TOTAL: 3,507





OPTION: OFFICE/LIVING ROOM



OPTION: BEDROOM 5 SUITE

*THIS OPTION INCLUDES THE POWDER ROOM

ELECTRICAL LEGEND

- CEILING LIGHT FIXTURE
- WALL LIGHT FIXTURE
- O 7" LED DISK
- O¹⁰ 10" LED DISK



- FLOOD LIGHT FIXTURE
- DUPLEX FLOOR OUTLET
- **▼** TELEPHONE
- ◀ NETWORK/CABLE
- \$ SWITCH
- \$ 3-WAY SWITCH
- \$ 4-WAY SWITCH
- \$[™] MOTION SENSOR SWITCH
- EXHAUST FAN
- EXHAUST FAN/LIGHT







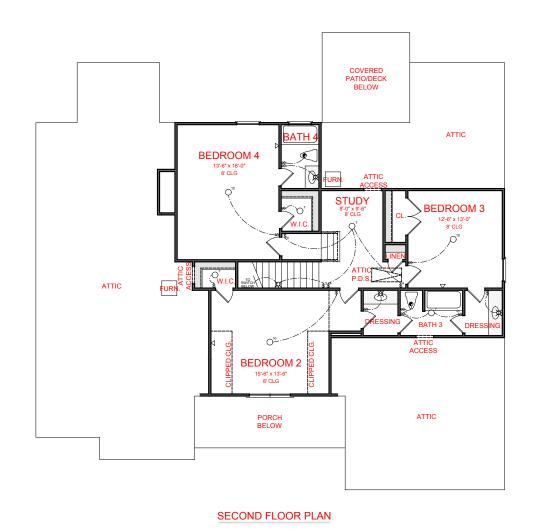
SQUARE FOOTAGE:

FIRST FLOOR: SECOND FLOO

SECOND FLOOR: 1,099 TOTAL: 3,507

2,408

E DRAWING(S) ON THIS PAGE ARE A GRAPHICAL RESENTATION ONLY. PLEASE CONSULT YOUR AGENT IS PRECIFIC INFORMATION REGARDING THIS FLOOR N. THE DESIGN OF THE FLOOR PLAN REPRESENTED



ELECTRICAL LEGEND

- CEILING LIGHT FIXTURE
- WALL LIGHT FIXTURE
- 0 7" LED DISK
- O¹⁰ 10" LED DISK



- FLOOD LIGHT FIXTURE
- DUPLEX FLOOR OUTLET
- TELEPHONE
- NETWORK/CABLE
- SWITCH
- 3-WAY SWITCH
- 4-WAY SWITCH
- MOTION SENSOR SWITCH
- EXHAUST FAN
- EXHAUST FAN/LIGHT







SQUARE FOOTAGE:

FIRST FLOOR: SECOND FLOOR:

1,099 TOTAL:

3,507

2,408