

## FRONT ELEVATION- A VERSION

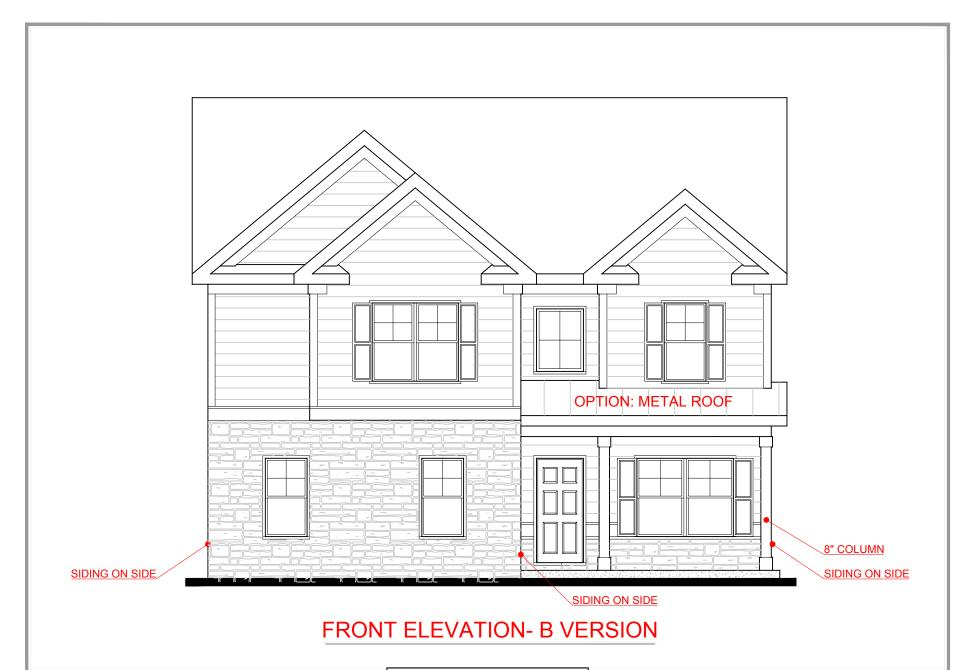




SQUARE FOOTAGE:

FIRST FLOOR: 802 SECOND FLOOR: 1,171 TOTAL: 1,983

HE DRAWING(S) ON THIS PAGE ARE A GRAPHICAL PRESENTATION ONLY. PLEASE CONSULT YOUR AGENT R SPECIFIC INFORMATION REGARDING THIS FLOOR NN. THE DESIGN OF THE FLOOR PLAN REPRESENTED







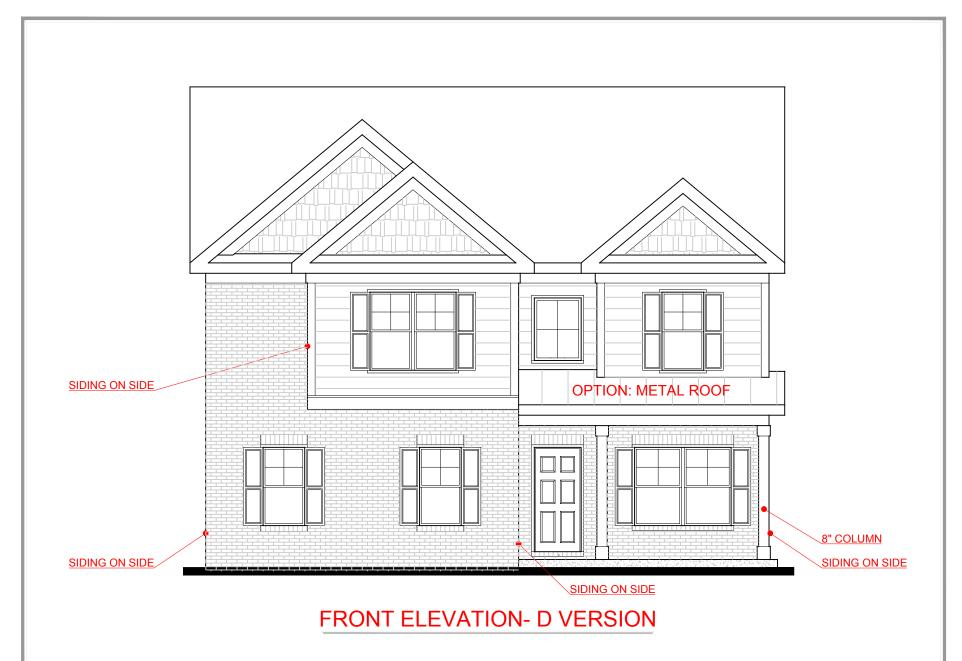
## SQUARE FOOTAGE:

 FIRST FLOOR:
 802

 SECOND FLOOR:
 1,171

 TOTAL:
 1,983

REPRESENTATION ONLY. PLEASE CONSULT YOUR AGEN FOR SPECIFIC INFORMATION REGARDING THIS FLOOR PLAN. THE DESIGN OF THE FLOOR PLAN REPRESENTED IS SUBJECT TO CHANGE WITHOUT NOTICE.



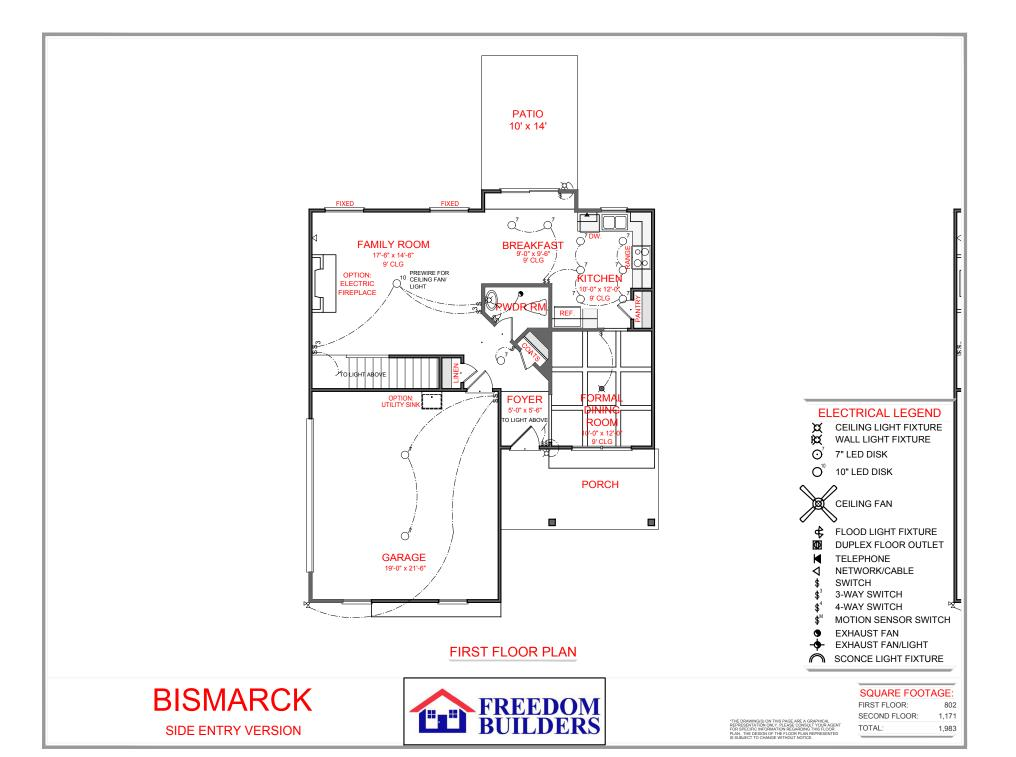


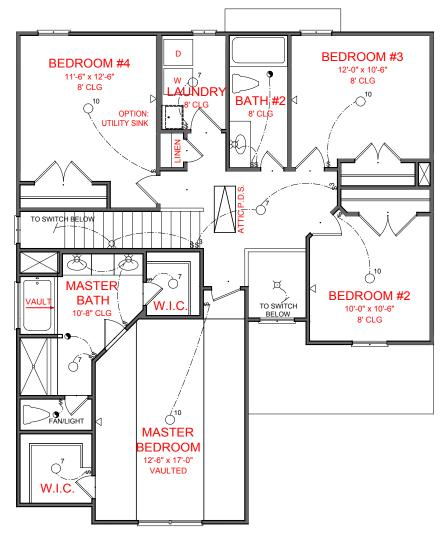


SQUARE FOOTAGE:

FIRST FLOOR: 802 SECOND FLOOR: 1,171

SPECIFIC INFORMATION REGARDING THIS FLOOR I. THE DESIGN OF THE FLOOR PLAN REPRESENTED L: 1,983





**SECOND FLOOR PLAN** 

## **ELECTRICAL LEGEND**

- CEILING LIGHT FIXTURE
- WALL LIGHT FIXTURE
- O 7" LED DISK
- O 10" LED DISK



CEILING FAN

- ♣ FLOOD LIGHT FIXTURE
- DUPLEX FLOOR OUTLET
- TELEPHONE
- ◀ NETWORK/CABLE
- \$ SWITCH
- \$ 3-WAY SWITCH
- \$ 4-WAY SWITCH
- \$<sup>™</sup> MOTION SENSOR SWITCH
- EXHAUST FAN
- EXHAUST FAN/LIGHT







## SQUARE FOOTAGE:

FIRST FLOOR: 802 SECOND FLOOR: 1,171 TOTAL: 1,983

REPRESENTATION ONLY. PLEASE CONSULT YOUR AGEN FOR SPECIFIC INFORMATION REGARDING THIS FLOOR PLAN. THE DESIGN OF THE FLOOR PLAN REPRESENTED